

Privacy and Sharing in a Data-Driven World July 2019

Dr. lan Oppermann NSW Government Chief Data Scientist, CEO, NSW Data Analytics Centre



Population : 9.5bn Urbanising, Ageing

Technology Trends

Driverless cars : increase Tele-work : increase Tele-education : increase Tele-health : increase Smart grids : ubiquitous Smart factories : ubiquitous



Supertrees, giant man-made structures housing vertical gardens at Singapore's Gardens by the Bay. The Straits Times (March 2019)



Autonomous Vehicles

80

Quite Cool Safer More efficient Sharable

but possibly

... more annoying
... more reason for traffic jams
... creates ethical challenges
... susceptible to hacking
... may lead to more invasive sponsored experiences



Artificially Intelligent Autonomous Devices

Quite Cool Can augment humans Can be more efficient Uses in manufacturing, agriculture, hospitality

Does it matter? How is it qualified? Who is responsible? Can you trust it?

Can you tell? Does it matter? How is it qualified? Who is responsible? Can you trust it? What is happening to my data? Shudu Lil Miquela Alexa Siri



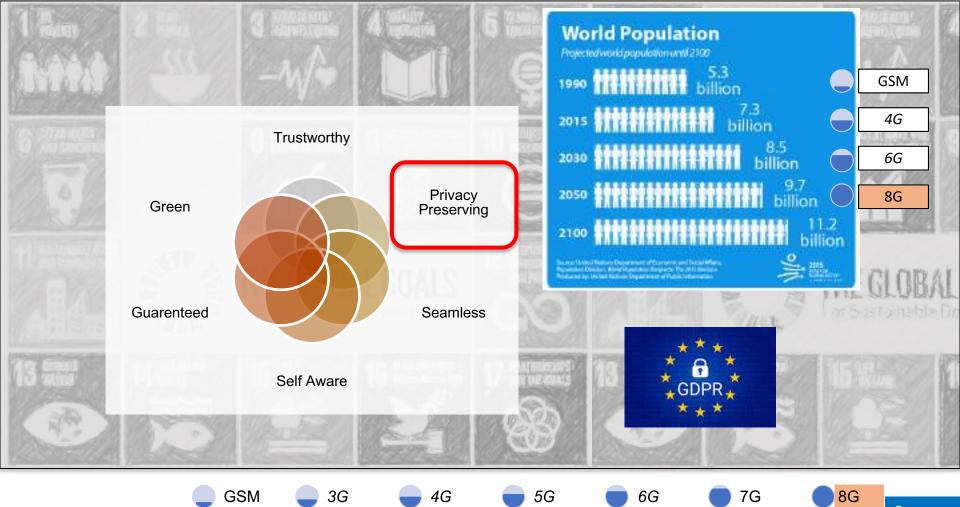
Smart Home

Quite Cool Highly Personalised Can be more efficient for individual and service provider

But what about ...

- Personal information
- Cyber security
- Data Sharing

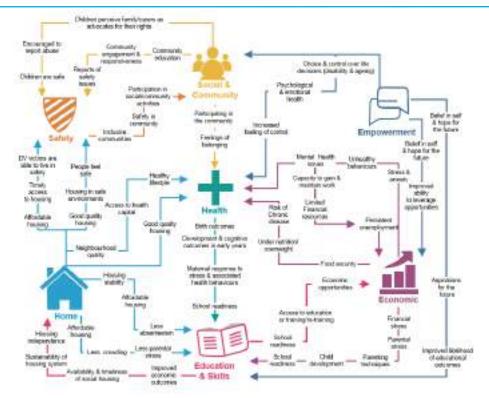




EVOLVING DAC STRATEGY

Data Analytics Strategy for Outcomes Based Budgeting

... Supporting mapping in data of evidence pathways





Outcomes Framework

Role of the DAC

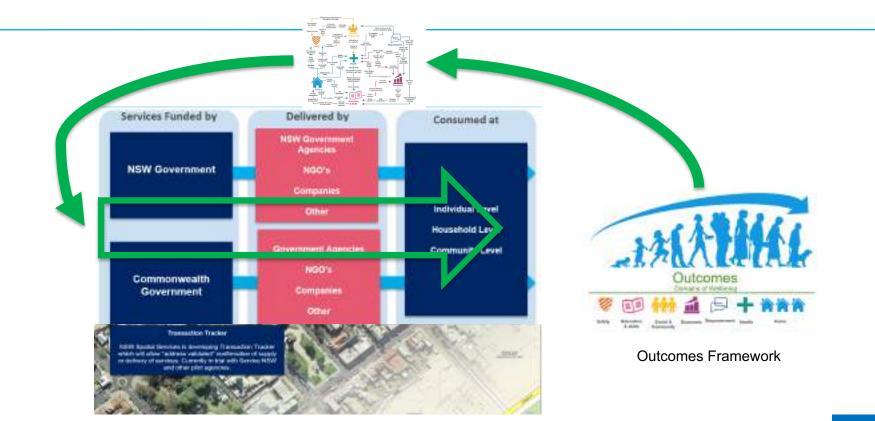
Build the dataset to support development or enrichment of evidence pathways such as the work done for out-of-home care (OOHC) services.

Help agencies identify cohorts and analyse pathways.

EVOLVING DAC STRATEGY

Data Analytics Strategy for Outcomes Based Budgeting

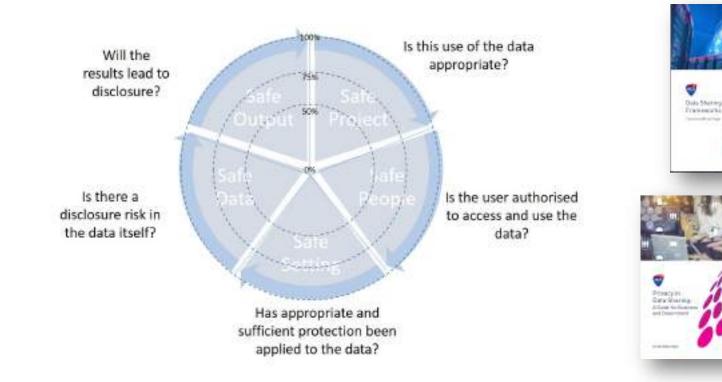
services mapped to place, contributing to outcomes frameworks, analysed against evidence pathways to inform policy



Privacy Preserving Data Sharing

Quantified "Fives Safes"

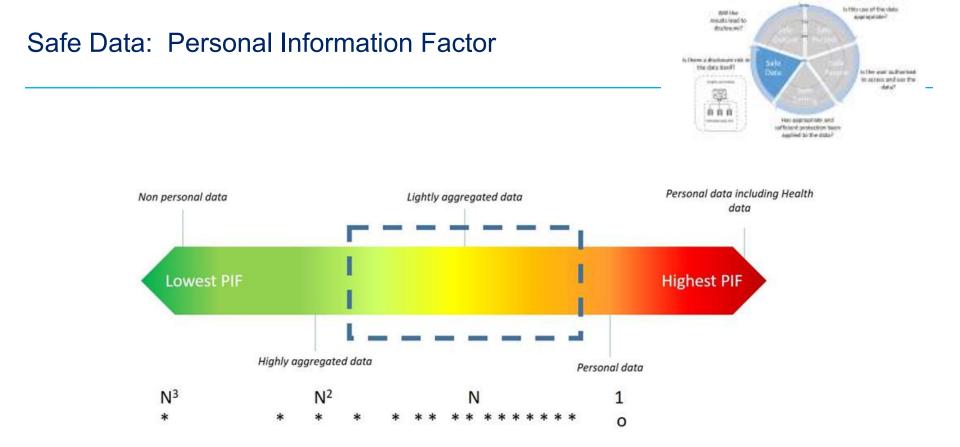




-10-

LINSW

ITA



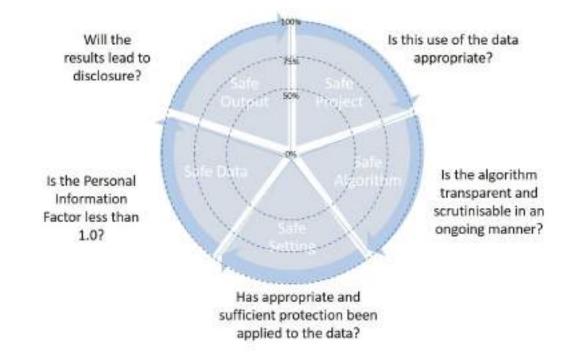
A Few Safes More

Safe Organisation	 refers to the systems and processes employed by an organisation to ensure the Safes Framework is applied throughout the project and with the long-term management of data and outputs. Safe organisations may include those which adhere to data protection, quality standards and cyber security standards.
Safe Outcomes	• refers to the ultimate uses of the project outputs. A variety of "Outcomes Frameworks" have been developed which can be informed by the outputs of individual data linkage and analysis projects. An example framework is the Human Services Outcomes Framework developed by NSW Government. See reference for a high-level summary of the framework underpinned by a range of quantitative and qualitative parameters ^[1] .
Safe Lifecycle	 refers to the time sensitivity of a data set or output. Data may be highly sensitive for a specific period and then may be not sensitive at all. For example, a city plan that might involve the mandated acquisition of an individual's home to enable the construction of a new road may be very sensitive until the home is demolished. At this time there is no remaining value in protecting the data or output. Considering the complete lifecycle of a data set may add additional insight and tools to help effectively anonymise and protect privacy rights.

Example 2 See NSW Innovation Website https://www.innovation.nsw.gov.au/social-innovation/human-services-outputs-framework



What happens when "People" are "Algorithms"?



Standards Needed

Dr. lan Oppermann CEO and Chief Data Scientist, NSW Data Analytics Centre

Customer Service Cluster e ian.oppermann@customerservice.nsw.gov.au | <u>www.dac.nsw.gov.au</u> 2-24 Rawson Place, Sydney NSW 2000

